DSC 40B Theoretical Foundations II

Lecture 6 | Part 1

Selection Sort and Loop Invariants

Sorting

Sorting is a very common operation.

But why is it important?

Sorting

Sorting is a very common operation.

But why is it important?

A e s t h e t i c reasons?

Sorting

- Sorting is a very common operation.
- But why is it important?
- ► A e s t h e t i c reasons?
- Sorting makes some problems easier to solve.

Today

- How do we sort?
- How fast can we sort?
- How do we use sorted structure to write faster algorithms?

Today

Also: how to understand complex loops with loop invariants.

Selection Sort

Repeatedly remove smallest element.

Put it at beginning of new list.

Example: arr = [5, 6, 3, 2, 1]

In-place Selection Sort

- We don't need a separate list.
 We can swap elements until sorted.
- Store "new" list at the beginning of input list.
- Separate the old and new with a **barrier**.

Example: arr = [5, 6, 3, 2, 1]

```
def selection sort(arr):
    """In-place selection sort."""
    n = len(arr)
    if n <= 1:
        return
    for barrier ix in range(n-1):
        # find index of min in arr[start:]
        min ix = find minimum(arr. start=barrier ix)
        #swap
        arr[barrier ix], arr[min ix] = (
                arr[min ix]. arr[barrier ix]
```

```
def find minimum(arr, start):
    """Finds index of minimum. Assumes non-empty."""
    n = len(arr)
    min value = arr[start]
    min ix = start
    for i in range(start + 1, n):
        if arr[i] < min value:</pre>
            min value = arr[i]
            min ix = i
    return min ix
```

Loop Invariants

- How we understand an iterative algorithm?
- A loop invariant is a statement that is true after every iteration.
 - And before the loop begins!

Loop Invariant(s)

After the α th iteration of selection sort, each of the first α elements is \leq each of the remaining elements.

Example: arr = [5, 6, 3, 2, 1]

Loop Invariant(s)

After the α th iteration, the first α elements are sorted.

Example: arr = [5, 6, 3, 2, 1]

Loop Invariants

- Plug the total number of iterations into the loop invariant to learn about the result.
 - selection_sort makes n 1 iterations:
 - After the (n 1)th iteration, the first (n 1) elements are sorted.
 - After the (n 1)th iteration, each of the first (n 1) elements is \leq each of the remaining elements.

Time Complexity

```
def selection sort(arr):
    """In-place selection sort."""
    n = len(arr)
    if n <= 1:
        return
    for barrier ix in range(n-1):
        # find index of min in arr[barrier ix:]
        min value = arr[barrier ix]
        min ix = barrier ix
        for i in range(barrier ix + 1, n):
            if arr[i] < min value:</pre>
                min_value = arr[i]
                \min ix = i
        #swap
        arr[barrier_ix], arr[min_ix] = (
                arr[min ix], arr[barrier ix]
```

Time Complexity

► Selection sort takes $\Theta(n^2)$ time.

Exercise

Modify selection_sort so that it computes a **median** of the input array. What is the time complexity?

```
def selection sort(arr):
    """In-place selection sort."""
    n = len(arr)
    if n <= 1:
        return
    for barrier ix in range(n-1):
        # find index of min in arr[start:]
        min ix = find minimum(arr. start=barrier ix)
        #swap
        arr[barrier_ix], arr[min_ix] = (
                arr[min ix]. arr[barrier ix]
```

DSC 40B Theoretical Foundations II

Lecture 6 | Part 2

Mergesort

Can we sort faster?

The tight theoretical lower bound for comparison sorting is Θ(n log n).

- Selection sort is quadratic.
- How do we sort in Θ(n log n) time?

Mergesort

Mergesort is a fast sorting algorithm.

Has best possible (worst-case) time complexity: O(n log n).

Implements divide/conquer/recombine strategy.

The Idea

- Divide: split the array into halves
 [6,1,9,2,4,3] → [6,1,9], [2,4,3]
- Conquer: sort each half, recursively
 [6,1,9] → [1,6,9] and [2,4,3] → [2,3,4]
- Combine: merge sorted halves together
 [1,6,9], [2,3,4] → [1,2,3,4,6,9]

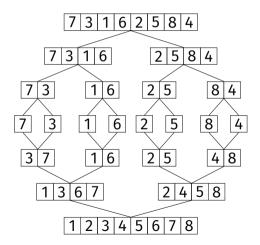
Aside: splitting arrays

- Splitting an array in half by slicing:
 >> arr = [9, 1, 4, 2, 5]
 >> middle = math.floor(len(arr) / 2)
 >> arr[:middle]
 [9, 1]
 >> arr[middle:]
 [4, 2, 5]
- Warning! Creates a copy!

Mergesort

```
def mergesort(arr):
    """Sort array in-place."""
    if len(arr) > 1:
        middle = math.floor(len(arr) / 2)
        left = arr[:middle]
        right = arr[middle:]
        mergesort(left)
        mergesort(right)
        merge(left, right, arr)
```

The Idea



Understanding Mergesort

- 1. What is the base case?
- 2. Are the recursive problems smaller?
- 3. Assuming the recursive calls work, does the whole algorithm work?

1. Base Case: *n* = 1

Arrays of size one are trivially sorted.

Returns immediately. Correct!

2. Smaller Problems?

Are arr[:middle] and arr[middle:] always smaller than arr?

Try it for len(arr) == 2.

3. Does it Work?

Assume mergesort works on arrays of size < n.</p>

Does it work on arrays of size n?

Mergesort

```
def mergesort(arr):
    """Sort array in-place."""
    if len(arr) > 1:
        middle = math.floor(len(arr) / 2)
        left = arr[:middle]
        right = arr[middle:]
        mergesort(left)
        mergesort(right)
        merge(left, right, arr)
```

DSC 40B Theoretical Foundations II

Lecture 6 | Part 3

Merge

Merging

- We have sorted each half.
- Now we need to **merge** together.

Merging

- We have sorted each half.
- Now we need to **merge** together.
- Note: this is an example of a problem that is made easier by sorting.






































123568

merge

merge

```
def merge(left, right, out):
    """Merge sorted arrays, store in out."""
    left.append(float('inf'))
    right.append(float('inf'))
    left ix = \odot
    right ix = \odot
    for ix in range(len(out)):
        if left[left ix] < right[right ix]:</pre>
            out[ix] = left[left ix]
            left ix += 1
        else:
            out[ix] = right[right ix]
             right_ix += 1
```

Loop Invariant

- Assume left and right are sorted.
- Loop invariant: After αth iteration, out[:α] == sorted(left + right)[:α]

Key of mergesort

- merge is where the actual sorting happens.
- Example: merge([3], [1], ...) results in [1,3]

Time Complexity of merge

```
def merge(left, right, out):
    """Merge sorted arrays, store in out."""
    left.append(float('inf'))
    right.append(float('inf'))
    left ix = \odot
    right ix = ⊙
    for ix in range(len(out)):
        if left[left ix] < right[right ix]:</pre>
            out[ix] = left[left ix]
            left_ix += 1
        else:
            out[ix] = right[right_ix]
            right ix += 1
```

DSC 40B Theoretical Foundations II

Lecture 6 | Part 4

Time Complexity of Mergesort

Time Complexity

```
def mergesort(arr):
    """Sort array in-place."""
    if len(arr) > 1:
        middle = math.floor(len(arr) / 2)
        left = arr[:middle]
        right = arr[middle:]
        mergesort(left)
        mergesort(right)
        merge(left, right, arr)
```

Aside: Copying

- What is arr[:middle] doing "under the hood"?
- What is the time complexity?

The Recurrence

```
def mergesort(arr):
    """Sort array in-place."""
    if len(arr) > 1:
        middle = math.floor(len(arr) / 2)
        left = arr[:middle]
        right = arr[middle:]
        mergesort(left)
        mergesort(right)
        merge(left, right, arr)
```

Solving the Recurrence

 $T(n) = 2T(n/2) + \Theta(n)$

Optimality

- Theorem: Any (comparison) sorting algorithm's worst-case time complexity must be Ω(n log n).
- Mergesort is optimal!

Be Careful!

- It is possible for a sorting algorithm to have a best case time complexity smaller than n log n.
 Insertion sort, for example.
- Mergesort has best case time complexity of Θ(n log n).
- Mergesort is sub-optimal in this sense!

Be Careful!

- The Θ(n log n) lower-bound is for comparison sorting.
- It is possible to sort in worst-case Θ(n) time without comparing.¹

¹Bucket sort, radix sort, etc.

What if?

Divide: split the array into halves

- Conquer: sort each half using selection sort
- **Combine**: merge sorted halves together

mergeselectionsort

```
def mergeselectionsort(arr):
    """Sort array in-place."""
    if len(arr) > 1:
        middle = math.floor(len(arr) / 2)
        left = arr[:middle]
        right = arr[middle:]
        selection_sort(left)
        selection_sort(right)
        merge(left, right, arr)
```

Exercise

What is the time complexity of this algorithm?

DSC 40B Theoretical Foundations II

Lecture 6 | Part 5

Using Sorted Structure

Sorted structure is useful

- Some problems become **much easier** if input is sorted.
 - For example, median, minimum, maximum.
- Sorting is useful as a **preprocessing** step.

Recall: The Movie Problem

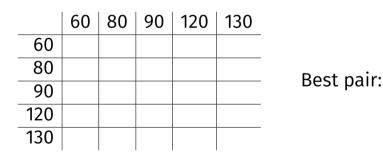
- You're on a flight that will last D minutes.
- You want to pick two movies to watch.
- You want the total time of the two movies to be as close as possible to D.

The Movie Problem

- Brute force algorithm: $\Theta(n^2)$
- We can do better, if movie times are sorted.

Example

Flight duration D = 155
 Movie times: 60, 80, 90, 120, 130



The Algorithm

- Keep index of shortest and longest remaining.
- On every iteration, pair the shortest and longest.
- If this pair is too long, remove longest movie; otherwise remove shortest.
 - If times are sorted, finding new longest/shortest movie takes Θ(1) time!

The Algorithm

```
def optimize entertainment(times, target):
    """assume times is sorted."""
    shortest = 0
    longest = len(times) - 1
    best pair = (shortest, longest)
    best objective = None
    for i in range(len(times) - 1):
        total time = times[shortest] + times[longest]
        if abs(total time - target) < best objective:</pre>
            best objective = abs(total time - target)
            best pair = (shortest. longest)
        if total time == target:
            return (shortest, longest)
        elif total time < target:
            shortest += 1
        else: # total time > target
            longest -= 1
```

```
return best_pair
```

Main Idea

Sorted structure allows you to rule out possibilities without explicitly checking them. But, it requires you to spend the time sorting first.

Tip: when designing an algorithm, think about sorting the input first.